## NCSC For SC/STs

(National Career Service Centre for SC/STs Students)

Manual for Mole-Admin
NIC-NCSC For SC/STs-USER-1.0

**Abstract:** This admin Manual provides complete description of the functions covered for NCSC for SC/STs (National Career Service Centre for SC/STs). This document is intended for the stakeholders of the system.

**Keywords:** software requirement specification, xml reports, Student MIS Report, Applicant Detail, DSC Detail

M/Labour & Employment Division National Informatics Centre (MeitY), India

No part of this publication may be reproduced in any form, in an electronic retrieval system or otherwise, without the prior written permission of NIC.

## Amendment log

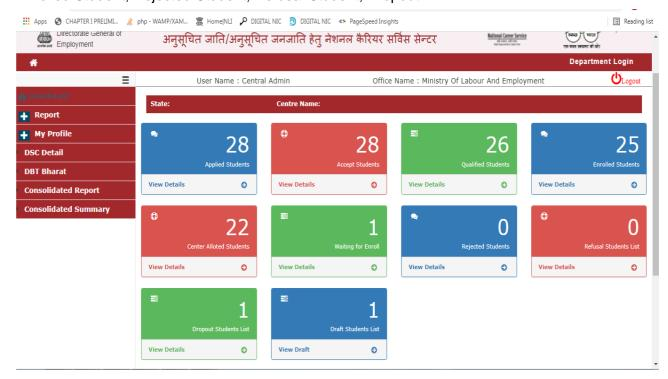
Version	Date	Brief Description	Section Change
1.0	18.09.2018	Covers the functionality of Registration of Application by SC/STs Student, Detail, xml report, DCS Detail more.	1 <sup>st</sup> Draft

# **Table of Contents**

1 MO	L- Admin	1		
1.1	Report			
1.1.	1 XML Report	2		
1.1.	2 Student MIS Repor	rt3-4		
1.1.	3 Applicant Detail	5-7		
1.2 My Profile				
1.2.	1 Manage Profile	8		
1.2.2 Change Passwo		8		
1.3	DSC Detail9			
1.4	DBT Bharat9-10			
1.5	Consolidate Report11			
1.6	Consolidate Summery11			

#### 1 Mol-Admin

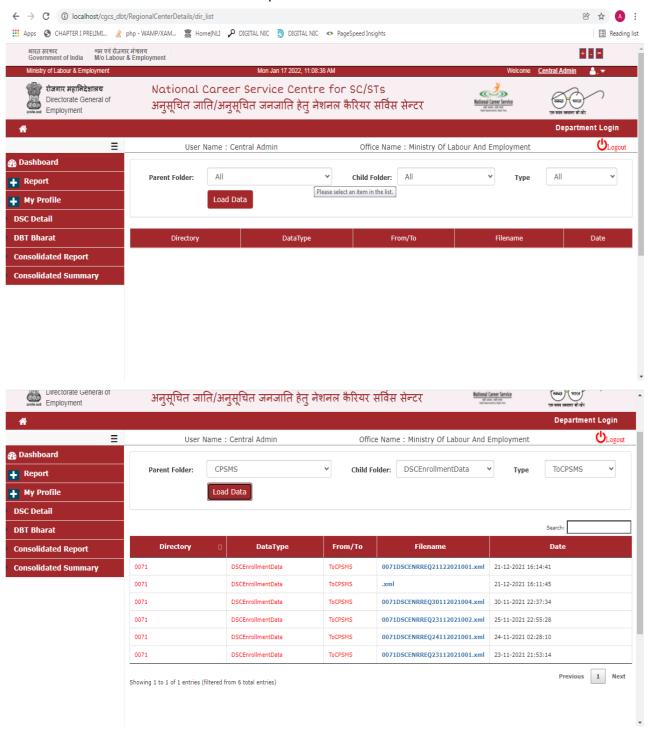
Dashboard: There are all the count of Applied Student, Pending For Acceptance, Accept Student, Enrolled Student, Rejected Student, Refusal Student, Dropout.



## 1.1 Report

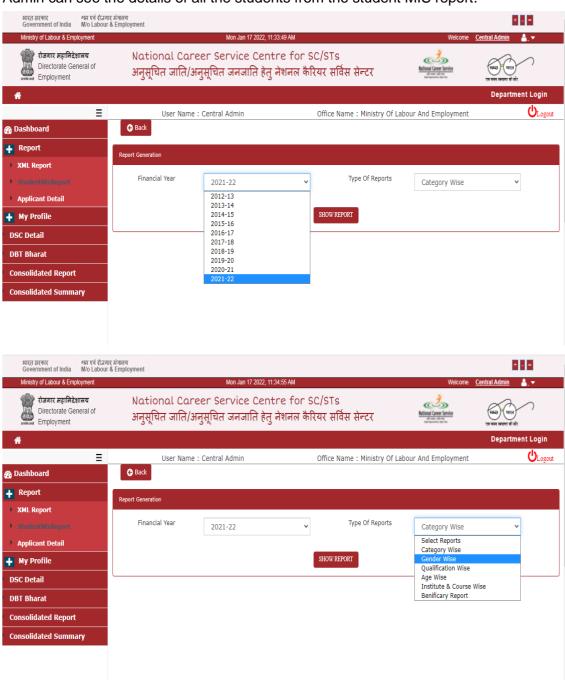
#### 1.1.1 XML Report

Admin views xml file from xml report.

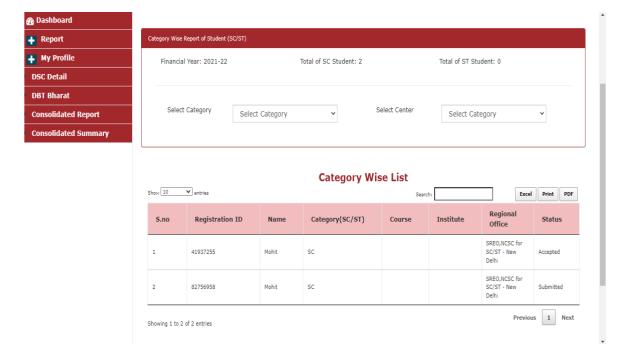


#### 1.1.2 Student MIS Report

Admin can see the details of all the students from the student MIS report.

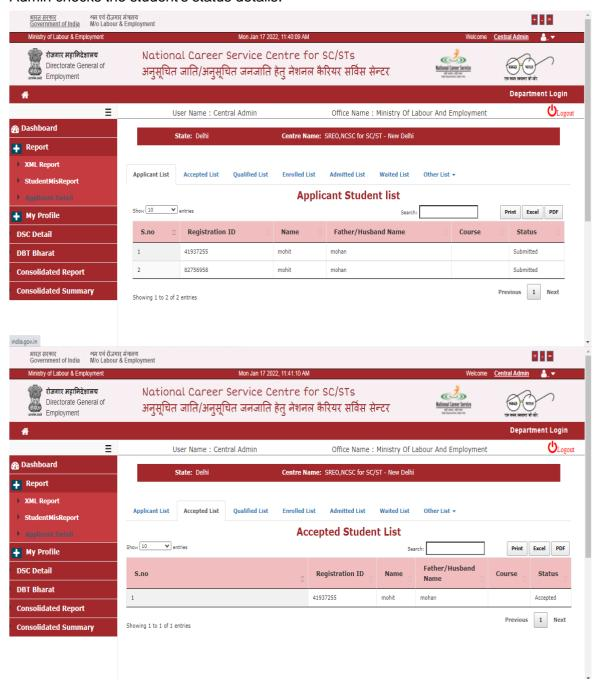


## NCSC For SC/STs - Manual for Mol-Admin

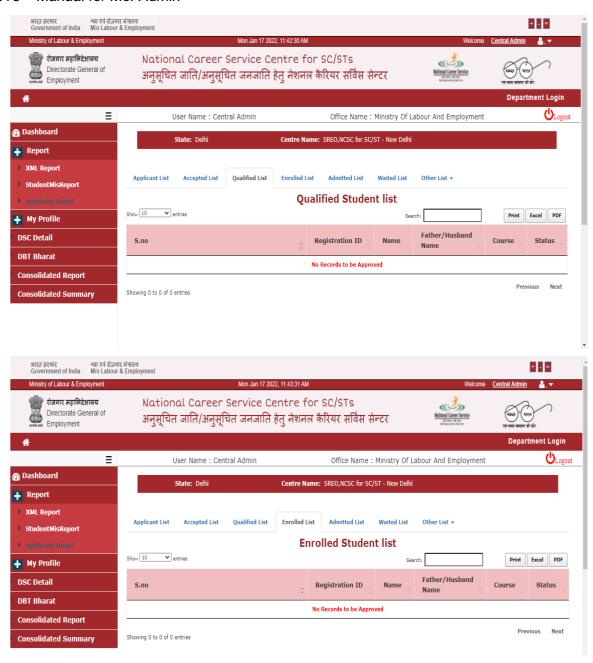


#### 1.1.3 Applicant Detail

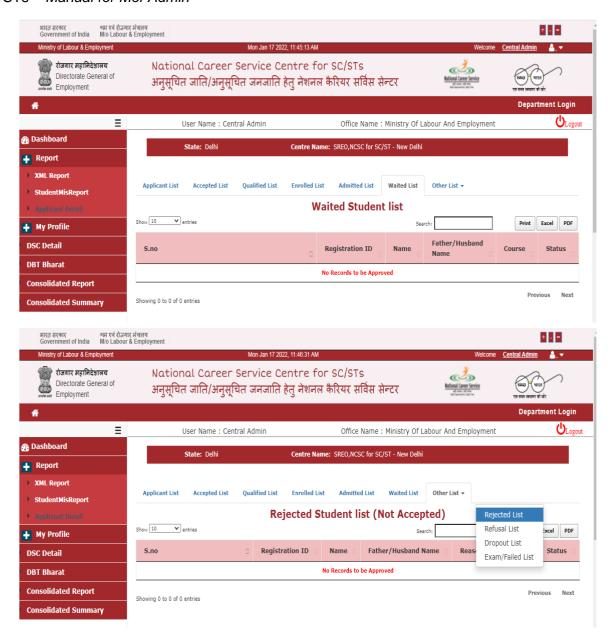
Admin checks the student's status details.



#### NCSC For SC/STs – Manual for Mol-Admin



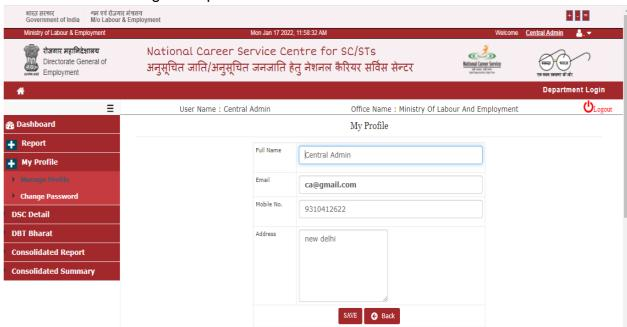
#### NCSC For SC/STs – Manual for Mol-Admin



## 1.2 My Profile

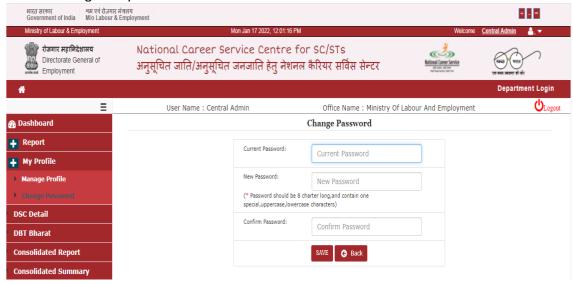
## 1.2.1 Mange Profile

Admin changes his profile.

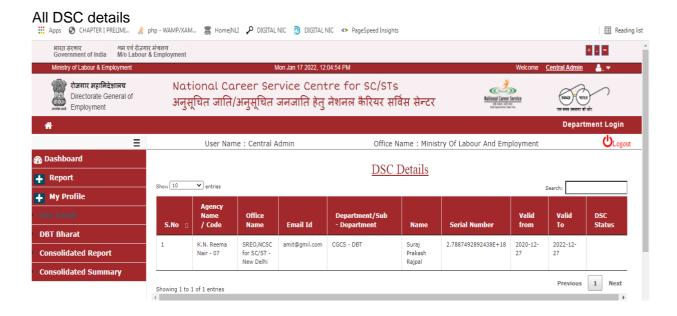


## 1.2.2 Change Password

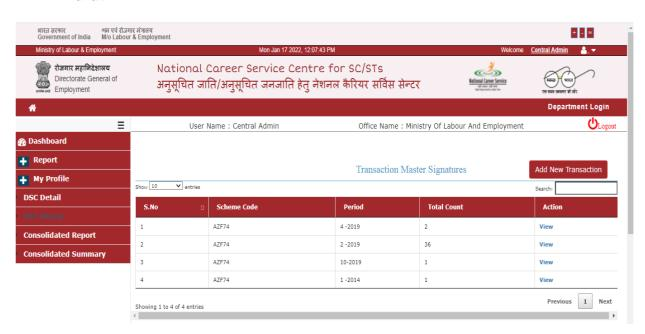
Admin change his password.



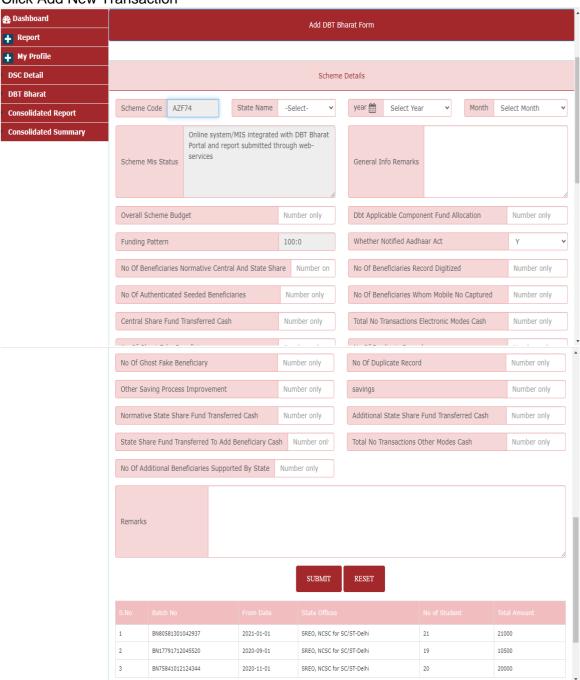
#### 1.3 DSC Detail



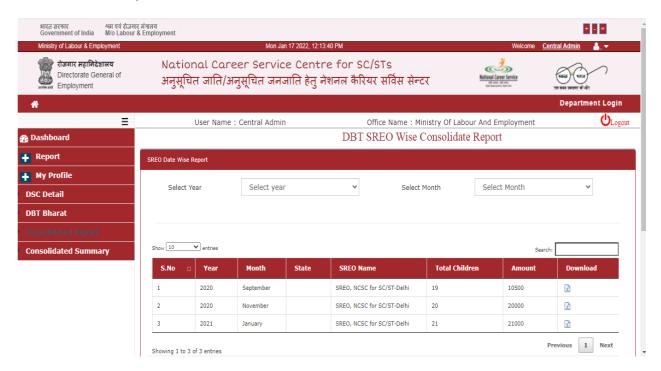
#### 1.4 DBT Bharat



#### Click Add New Transaction



## 1.5 Consolidate Report



## 1.6 Consolidate Summery

